New Era Public School (Primary Wing)

Dear Students

We hope you all are enjoying yourself since the summer vacation has begun. You can try out new hobbies which will make you happy. Please do some physical activity like swimming, cycling, skating, or any sport that you like.

We would also like all of you to spend some time every day to revise the concepts done in different subjects. 2 worksheets for each subject have been prepared for you, which will help you to do the same. Try to complete them independently, as far as possible. Take help from your parents/ siblings only when required.

We have also given each class and section a separate project to do. This may require you to collect information, pictures and present them in an attractive way. Be at your creative and innovative best while making the projects!

Happy holidays!



CLASS IV

PROJECT WORK

THEME: Andaman and Nicobar Islands /Lakshadweep



Class IV-A

Paste pictures and write 2-3 sentences about flora and fauna (5 each) that you may see if you go to Lakshadweep islands on A-4 sized sheets.

- Examples of flora in Lakshadweep include Banana, Vazha, Colocassia, Chambu (Colocassia antiquarum) Drumstic moringakkai, Bread Fruit, Chakka (Artocarpus incisa).
- Examples of fauna in Lakshadweep include Oceanic birds like Tharathasi (Sterna fuscata) and Karifetu (Anous solidus)



Class IV-B

Make a pamphlet promoting the crafts of Lakshadweep Islands and briefly explain any one craft of your choice on an A-4 sized sheet.

- 1. Coir handicrafts
- 2. Seashell jewellery
- 3. Oysters/pearls





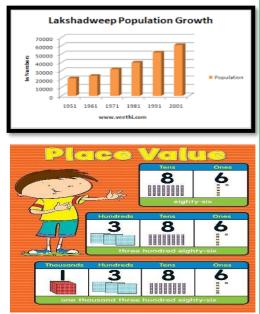


Class IV-C

Paste the pictures of any 5 famous places of Andaman & Nicobar Islands. {Example -Radhanagar Beach, Ross Island, Elephant Beach, Kalapathar Beach}. Find out the population of these places and write:

- 1. the numbers in Place Value Chart.
- 2. the number names.
- 3. expanded form
- 4. predecessor and successor
- 5. Arrange the population of the places in ascending order & descending order.
- 6. Round off the numbers to the nearest 100

{To be done on an A-3 sized sheet}.



Class IV-D

Make a collage on the traditional dance forms of Lakshadweep on an A-3 sized sheet and write details of any two dance forms on A-4 sized sheets.

Examples - Kolkali and Parichakali are the two popular folk-art forms in the Territory. "LAVA" is the most popular dance form.








Class IV-E

लक्षद्वीप द्वीप की यात्रा विवरणिका (travel brochure) बनाएं|

- १. मशहूर जगह
- २. खान-पान
- ३. यात्रा के लिए उपयुक्त समय
- ४. मौसम के अन्सार यात्रा के लिए ज़रूरी सामान





Class IV-F

Find out and paste 4 pictures of the famous cuisine of Lakshadweep Islands and write the recipe of two of them on A-4 sized sheets.

- Examples-
 - 1. Kilanji
 - 2. Mus Kebab
 - 3. Octopus fry
 - 4. Batla Appam



Note: The above examples of islands, flora, fauna and climate are for reference only. You may choose to work with them or work on something of your own.

English Worksheet 1

Class: IV

Name:	
-------	--

Date:			

Q1. Read the story. Then answer the questions.

Granny Sara's Gifts



Granny Sara was moving to a smaller house. Her family came to help. Granny had too many things, so they put some of them in her front garden. Granny made a big sign. It said: Please, Help yourself to Granny Sara's gifts. Molly from next door passed Granny Sara's front garden. She saw a lampshade. "I can use this," she said to herself. Molly took the lampshade. She cleaned off the dust. She painted it blue. Mr. Ryan from along the street walked his dog past Granny Sara's house. He saw some old bits of wood. "I could make something with these," he said to himself. Mr. Ryan took the pieces of wood. He made photo frames. The children went past Granny Sara's garden. "Look, there are wheels, ropes, and a wooden box," said Sam. "Let's make a cart!" The three of them carried the box home. It took them two days to make a cart. Granny Sara was ready to move. All her friends threw a surprise party for her. "Good luck!" they shouted. Then they gave her gifts for her new home. "Thank you," said Granny Sara. "These will remind me of you." "Thank you, Granny Sara," said everyone. "All our things will remind us of you!"

Answer each question.

A. Where did Granny Sara put some of the things and why?

B. What was written on the big sign?

C. What did Molly take from her garden and what did she do with it?

D. What did Mr. Ryan make from those old bits of wood?

E. What were the things that children took from her garden?

F. Why did Granny Sara's friends plan a party for her?

G. Find out and write common nouns, proper nouns , adjectives and verbs from the given passage:

common noun		proper noun	
adjectives		verb	

English Worksheet 2

Class: IV

Name	:					Date	e:		
-						ned word d e the word		e if it is	a
1.	We wer	e surpr	ised at th	e <u>beauty</u>	of the la	ndscape.			
2.	My gran	ndfathe	<u>r</u> likes to	reminisc	e_about l	nis <u>childho</u>	ood.		
3.	My <u>frie</u>	<u>nd</u> alwa	ays speak	ts the <u>trut</u>	<u>h</u> ,so she	is trusted	by others	s.	
4.	Tanya's	l <u>love</u> fo	or her pe	t <u>dog</u> is be	eyond w	ords.			
5.	Sara's <u>c</u>	onfide	<u>nce</u> helpe	ed her win	the con	npetition.			
Q2. N	Aatching	collecti	ve noun	s.					
	ctions: Fi Use each				orrect co	ollective n	ouns fro	m the w	ord
band	choir	class	herd	swarm	team	school	deck	pride	bunch
a. a			_ of fish		f	. a		_of care	ds
b. a			_of singe	ers	g	. a		of stu	dents
c.a			of musi	cians	h	. a		of pla	vers

d. a _____ of grapes

e. a _____ of lions

i a _____ of cows



Q3. Write a short description of this picture. Use at least 1 concrete, 1 abstract, 1 collective and 1 material noun.



Q4. Fill in the blank with the proper possessive pronoun:

mine, ours, his, hers, yours, its, theirs


1. I paid for my scarf, so it is _____.

2. Pick any of these desserts. The choice is ______.

3. The Mathematics book belongs to Ralph. It is ______.

4. All my brothers love video games. Playing them is a favorite pastime of ____.

5. We bought this game together, so it is _____.



New Era Public School Mathematics Worksheet 1 Class IV										
Na	Name: Date:									
Q1. Read the table and then fill in the blanks:										
	L	TTh	Th	Н	Т	0				
	5	6	2	8	9	4]			
	a) The numb	per name of 5,	62,894 is							
	b) The digit	<u> </u>	is in tens j	place and its p	blace value is_	· · ·				
	c) The digitd) The face	6 is in value of digit	place 5 is	and its place	value 1s	·				
	e) The place	value of digit value and fac	e value of dig	git	is same.					
Qź	2. Write the fo a. 2,78,106	llowing in the 	-							
	b. 5,43,671=	=								
Q.		+ 50,000 +7,0	00 + 400 + 30)+1 =						
	b. 6,00,000	+80,000+500	+20 =							
Q₄	U	git once to for est 6-digit nur lest 6-digit nu	nber							
	5 7 3 2 0 9									
Q	Q5. Complete the number patterns. a. 100, 10, 100, 20, 100,									
	b. 31,025,	1,31,025, _		3,31,025, 4	4,31,025					
	c. 1,00,438, 1,00,538,,, 1,00,838									
	d. 3,82,740,		_,3,62,740 ,	3,52,740,						

Q6. Fill in the missing numbers.

a. Predecessor of 56,900 is _____

b. Successor of 4,63,196 is _____

Q7. Fill in the blanks using Roman numerals.

a. A year has _____ months.

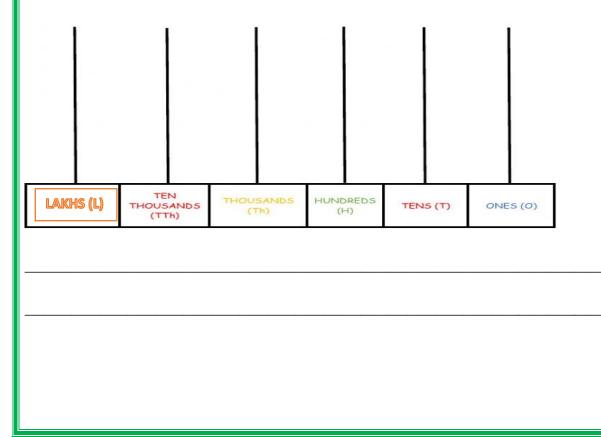
b. December has _____ days.

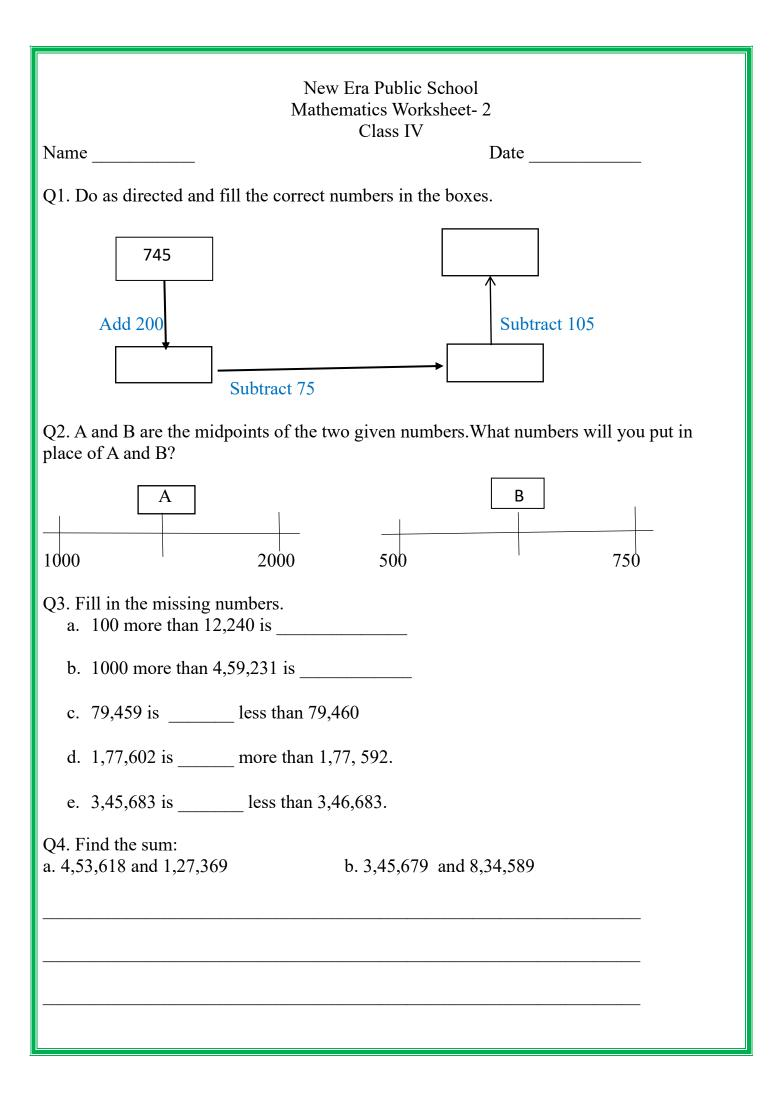
- c. A day has _____ hours.
- d. A week has _____ days.

Q8. Solve and write answers in Roman numerals. One is done for you.

- a. 15 + 7 = XV + VII = XXII
- b. 24 +13 = ____ + ___ = ____
- c. 27 19 = _____ = ____
- d. 35 14 = _____ = ____

Q9. Represent the last 6- digits of your mobile number on an abacus. Also write the place value of each digit of the number formed.





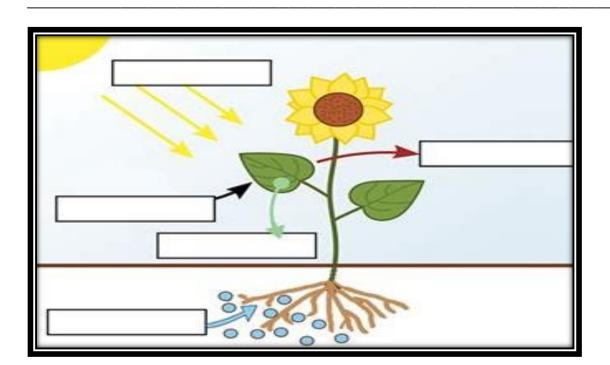
Q5. Round off to the nearest 100's.	
a. 14,303 b. 4,78,284	
b. 23,896 d. 8,13,816	
Q6. Find the difference of 1,56,250 and 63,592. Also check your answer.	
Q7. Use the digits 0,1,2,5,6,9 only once to make a 6-digit number.	
a. The largest 6-digit number you can make with the digits =	
b. Subtract 9000 from this number. (from number formed in a. part)	
c. The smallest 6-digit number you can make with the digits =	
d. Add 900 to this number. (to number formed in c. part)	
e. The smallest even number you can make=	
f. The product of all the digits is =	
g. The difference between the largest and the smallest 6- digit number.	
Q8. Under a plantation drive, the following number of trees were planted in 4 citie 5,67,809; 98,457; 5,68332; 87,459. Arrange the numbers in ascending order.	es:
Ascending order:	
< < <	X

New Era Public School Science Worksheet-1 Class IV

Name	Date
Q1. Which part of the leaf am I?	
 a) I am green and the flat part of a leaf. I am the b) I am the edge or the side of a leaf. I am the c) Tube like structures which run across the leaf blade d) The part that connects the leaf to the branch or stem 	
 e) I allow the air to flow in and out of the leaf 	

Q2. Explain briefly the process of photosynthesis. Label the given picture.


Ans._____



Q3. Fill in the blanks.

- a) ______ is a continuous process in which leaves lose water into the surrounding air through the stomata.
- b) A ______ is the natural environment where a plant grows.
- c) Deserts have hot ______ and very little ______.
- d) A green substance present in the leaves is called ______.

Q4. Look at the pictures and complete the table.



Science Worksheet-2

Class IV

Name _____

Date:_____

Q1. Unscramble the letters to find the hidden word:

- a) APTDAATOSIN _____
- b) TRERESTIRLA _____
- c) CNOTIDNOIS _____
- d) MNUOATNI _____

Q2. Sort and write the names of the plants that grow in plains and in deserts.

	Rubber	Opuntia	Neem	Maple	Aloe Vera	Banyan	Eucalyptus
Pl	lants growi	ng in desei	t		Plants growi	ing in plains	5

Q3. Write if the sentences are true or false

- a. Insectivorous plants are also known as Carnivorous plants.
- b. Duckweed is an example of submerged aquatic plant.
- c. Insectivorous plants have modified leaves to trap insects.
- d. Stems and leaves of mountain plants are thick as they save water in them.
- e. Mountains are higher lands than plains.

Q4. Find the words from the word box. Circle the words. The words run right to left and top to bottom. Have Fun!

ADAPTATION, AIR, BARK, BEHAVIOUR, CACTUS, CHLOROPHYLL, DROUGHT, ECOSYSTEM,

							LEAV	ES, M	INER	ALS							
F	L	0	E	N	E	G	E	R	M	I	N	A	T	E	G	R	C
E	N	Q	U	R	Y	T	C	G	H	U	R	D	R	0	L	E	A
C	H	L	0	E	L	E	H	M	N	0	B	A	R	K	A	B	C
D	E	F	G	E	N	E	L	1	F	L	S	P	Y	Т	G	F	T
E	N	E	N	V	I	R	0	N	M	Ε	N	T	Τ	C	R.	0	U
S	E	C	F	Т	T	S	R	E	B	E	H	A	V	1	0	R	S
D	R	0	U	G	H	T	0	R	R	F	G	Т	H	K	W	E	E
В	Ğ	S	N	C	A	C	P	A	E	N	A	I	R	E	C	S	S
B	Y	Y	C	B	E	H	H	L	E	F	L	0	W	E	R	T	S
B	R	S	T	E	C	0	Y	S	E	N	V	N	L	E	A	L	S
C	H	T	I	F	L	0	L	E	A	v	E	S	F	0	R	0	V
M	1	E	0	Y	L	E	L	E	M	E	N	T	S	B	A	C	T
E	N	M	N	E	N	V	E	R	T	E	N	T	S	M	E	N	T

Q5. Write the special features of the plants shown below:

	Water plant	Insectivorous Plant
Name of the plant		
Special		
Features		

Social Science Worksheet 1

Class: IV

Name: _____

Date: _____

Q1. Look at the pictures and write the names of different sports and

Also, Write I if it is an indoor game and O if it is an outdoor game-





Q2. Complete the table-

Games	Does it need a playground?	Can it be played with only two people?

Q3. Write down the correct sequence of the game "STAPOO" by numbering them 1,2,3,4,5,6-

	EVENTS	ORDER
a)	The player starts the game by throwing a stone inside the first square. The stone must land within the confines of the square.	
b)	The players need a small flat stone and a flat ground on which the grid can be drawn.	
c)	Later, the player turns around and moves back to the beginning, stopping to pick up the stone on the way back.	
d)	Squares are drawn within the grid and are numbered in a sequence in which they are to be hopped.	
e)	If the player successfully finishes the course, he or she throws the stone into the second square and repeats the exercise.	
f)	The player hops through the court, landing on one foot in single squares and both feet in double squares.	
g)	The first player to move the stone through the entire grid wins the game.	

Q4. Mention a woman sportsperson for each of the sport-

1.	Cricket -	
		2. Badminton -
3.	Wrestling -	
		4. Tennis -
5.	Boxing -	
		6. Weightlifting -

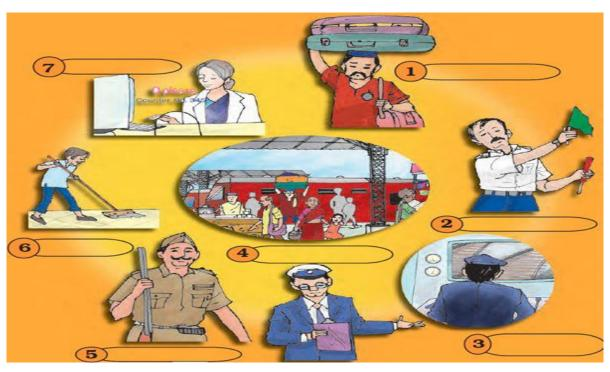
Social Science Worksheet 2

Class: IV

Name: ____

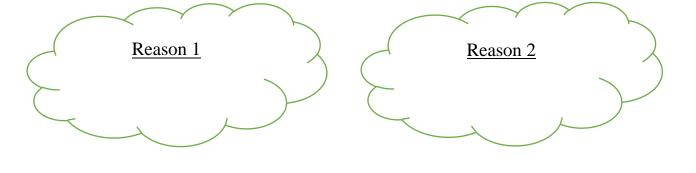
Date: _____

Q1. Rahul is travelling to his village with his parents. He finds people doing different jobs at the railway station. Use the given hints to write the names of the jobs done by these people in the boxes.



- 1. He carries luggage of passengers on the platform.
- 2. He gives signal for trains to move or stop.
- 3. He drives the train.
- 4. He checks all passengers' tickets.
- 5. He checks the security of passengers in the train and on the railway station.
- 6. He cleans streets and keep our surroundings clean.
- 7. She sells tickets at the ticket counter.

Q2. An old proverb says, "A woman's place is at home." But in the present time, this is not true. Give 2 reasons to support the above statement.



Q3. A. What job would you like to do when you grow up? Give its brief description. Example: I want to become an architect. An architect designs buildings and houses.

Ans. A. I want to become a _____. A _____.

B. Roshni is a weaver from North India. She weaves good quality shawls, sarees and caps with special designs on them. With time, people have stopped purchasing her handwoven clothes. How has the importance of her work changed over time?

Ans- People have stopped purchasing handloom clothes because



C. Ranjan is a weaver. He learned to weave from his father, who in turn, learned it from his father. Ranjan likes weaving but it takes a week for him to weave one cloth. He earns very little money. Ranjan, now wants to stop weaving.

What would you tell Ranjan so that he continues working as a weaver? Express your thoughts in the form of a poster. Example:



न्यू एरा पब्लिक स्कूल

ग्रीष्मकालीन गृहकार्य (२०२३-२४)

कक्षा-चौथी (अपठित गद्यांश)

नाम -

दिए गए गद्यांश को पढ़कर प्रश्नों के उत्तर ढूँढकर लिखें -



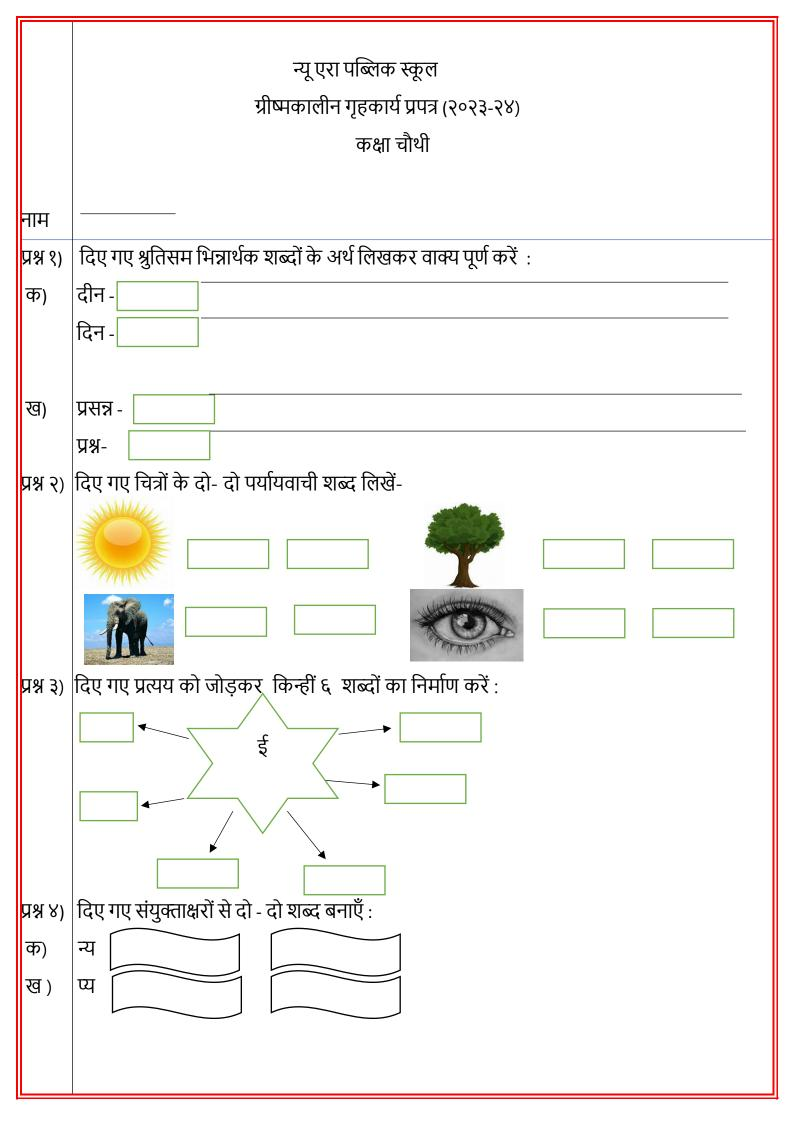


'चिपको आन्दोलन' पर्यावरण के संरक्षण के लिए चलाया गया एक आन्दोलन था। इसके अंतर्गत पेड़ों के संरक्षण (बचाव) के लिए प्रयास (कोशिश) किया गया था| पेड़ों को कटने से बचाने के लिए महिलाएँ तथा अन्य लोग आन्दोलन के दौरान पेड़ों से चिपक गए थे जिसके कारण इस आंदोलन का नाम 'चिपको आंदोलन' पड़ा|

इस आन्दोलन की शुरुआत 1973 में उत्तराखण्ड के गढ़वाल जिले के गाँव रेनी से हुई थी। सरकार ने खेल का सामान बनाने वाली एक निजी कम्पनी को वहाँ के पेड़ों को काटने की अनुमति प्रदान कर दी। जिसका गाँव वालों ने बहुत विरोध किया। जब कम्पनी के ठेकेदार पेड़ काटने के लिए गाँव में आए तो महिलाएँ पेड़ों से चिपक गईं तथा कम्पनी के ठेकेदार पेड़ों को नहीं काट सके। इस प्रकार 'चिपको आन्दोलन' की शुरुआत हुई। इस आन्दोलन में सम्पूर्ण उत्तराखंड में पेड़ों को बचाने के लिए महिलाओं और अन्य लोगों ने बढ़-चढ़ कर भाग लिया। इस आन्दोलन को सुन्दर लाल बहुगुणा ने प्रभावी नेतृत्व प्रदान किया। ग्रामीण महिलाओं की सक्रिय भागीदारी इस आन्दोलन की सबसे महत्त्वपूर्ण विशेषता थी ।

आंदोलन के परिणामस्वरूप सरकार ने यह आदेश निकाला कि समुद्र तल से एक हजार मीटर से अधिक ऊँचाई वाले क्षेत्रों में 15 वर्षों तक पेड़ों की कोई कटाई नहीं की जाएगी। इससे वनों के संरक्षण व विकास में सहायता मिली। 'चिपको आंदोलन' की एक उपलब्धि यह भी है कि इसने देश के अन्य भागों में भी इस तरह के सामाजिक और आर्थिक विषयों पर आन्दोलन को प्रेरणा प्रदान की। इसी की तरह दक्षिण भारत में कर्नाटक में पर्यावरण संरक्षण के लिए 'एपिको आंदोलन' चलाया गया था ।

प्रश्न १	'चिपको आंदोलन' किसके लिए किया गया था ?
प्रश्न २	'चिपको आंदोलन' की शुरुआत कैसे हुई ?
प्रश्न३	'चिपकों आंदोलन'का नेतृत्व किसने किया ?
प्रश्न ४	आंदोलन के परिणामस्वरूप सरकार ने क्या आदेश निकाला ?
प्रश्न अ	'चिपको आंदोलन'से क्या उपलब्धि मिली?



प्रश्न ५)	दिए गए वाक्य में रेखांकित शब्दों के लिंग बदलकर वाक्य दोबारा लिखें :
क)	<u>अध्यापक</u> ने कल कविता सुनाई
ख)	<u>आदमी</u> कतार में खड़ा है
ग)	<u>पिताजी</u> बाज़ार से खिलौने लाए।
घ)	शर्मा जी का <u>बेटा</u> कक्षा बारहवीं में पास हो गया
प्रश्न ६	दिए गए शब्दों के विलोम वर्ग -पहेली से ढूँढ़कर लिखें:
क)	अनजान x मू स जा म उ
ख)	हमेशा x ल्य या न व ठ
ग)	गिरना x न ड़ा र अ ल
घ)	सुरक्षा x <u>टा</u> अ सु र क्षा
ड़)	मूल्यवान x
দ্রশ্ন ७	दिए गए संज्ञा शब्दों को उनके भेद के अनुसार उचित भेद के अंतर्गत लिखें : ि राम, नदी, मिठास, पहाड़, अयोध्या, बचपन, जानवर, ताजमहल, सुन्दरता, शहर, दिल्ली, मानवता, गाँव, रामायण, अपनापन
	जातिवाचक संज्ञा व्यक्तिवाचक संज्ञा भाववाचक संज्ञा